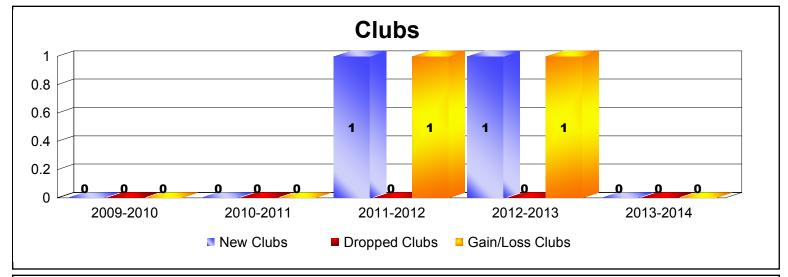
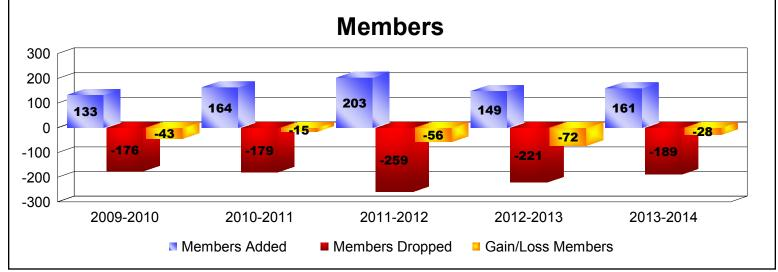
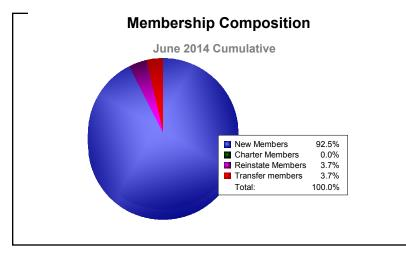
District 17 K

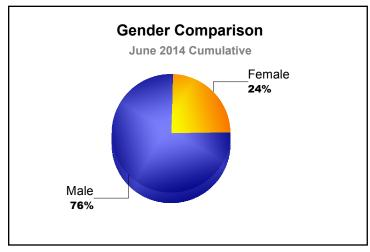
As of June 2014 Cumulative

Year	New Clubs	Dropped Clubs	Gain/ Loss Clubs	New Members	Charter Members	Reinstate Members	Transfer Members	Total Member Added	Total Members Dropped	Gain/ Loss Members
2009-2010	0	0	0	125	0	1	7	133	-176	-43
2010-2011	0	0	0	140	0	11	13	164	-179	-15
2011-2012	1	0	1	167	21	4	11	203	-259	-56
2012-2013	1	0	1	118	20	3	8	149	-221	-72
2013-2014	0	0	0	149	0	6	6	161	-189	-28
Average	0	0	0	140	8	5	9	162	-205	-43









MBR0065 Page 1 of 1 9/2/2014 12:31:42PM